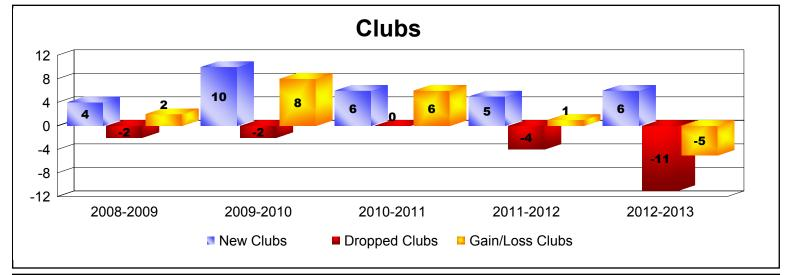
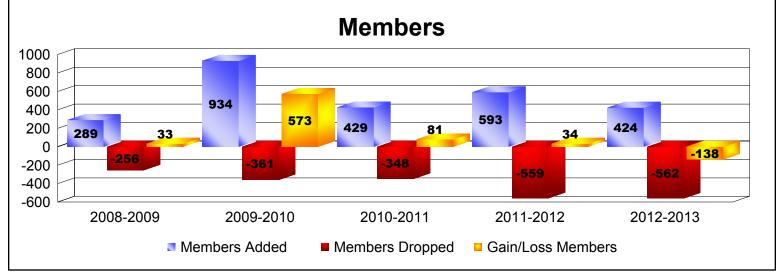
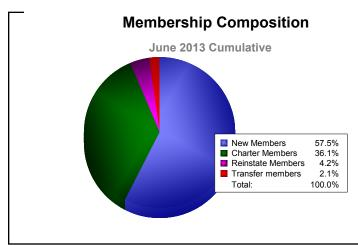
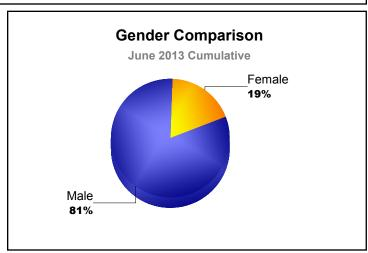
District 323 H2 As of June 2013 Cumulative

Year	New Clubs	Dropped Clubs	Gain/ Loss Clubs	New Members	Charter Members	Reinstate Members	Transfer Members	Total Member Added	Total Members Dropped	Gain/ Loss Members
2008-2009	4	-2	2	127	142	20	0	289	-256	33
2009-2010	10	-2	8	535	339	55	5	934	-361	573
2010-2011	6	0	6	220	124	81	4	429	-348	81
2011-2012	5	-4	1	349	154	87	3	593	-559	34
2012-2013	6	-11	-5	244	153	18	9	424	-562	-138
Average	6	-4	2	295	182	52	4	534	-417	117









MBR0065 Page 1 of 1 9/12/2013 11:19:41AM